
2023 USEF Dressage Test Diagrams Fourth Level

www.mayidesign.com/dressagetests/

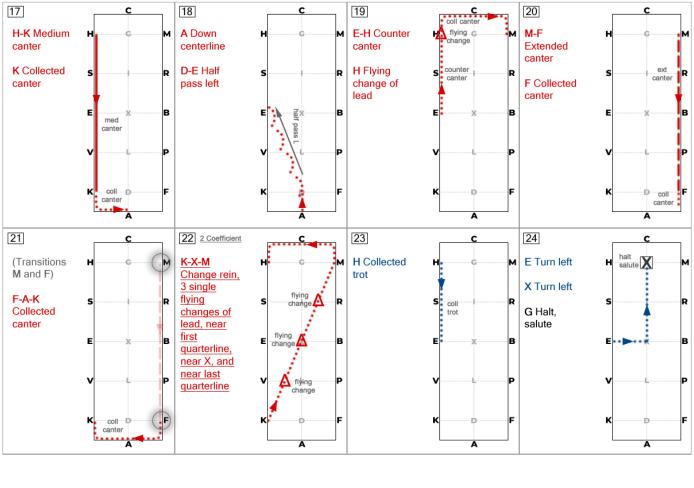




2023 USEF FOURTH LEVEL TEST 1 (page 1 of 2)




2023 USEF FOURTH LEVEL TEST 1 (page 2 of 2)

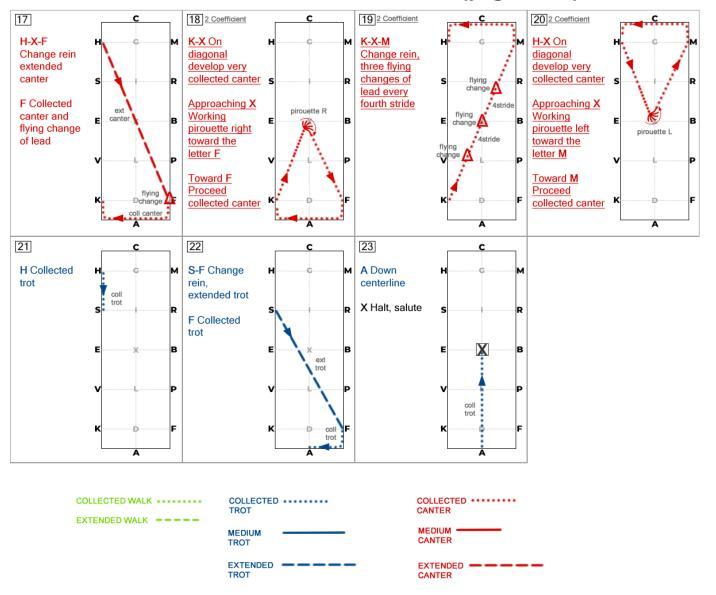




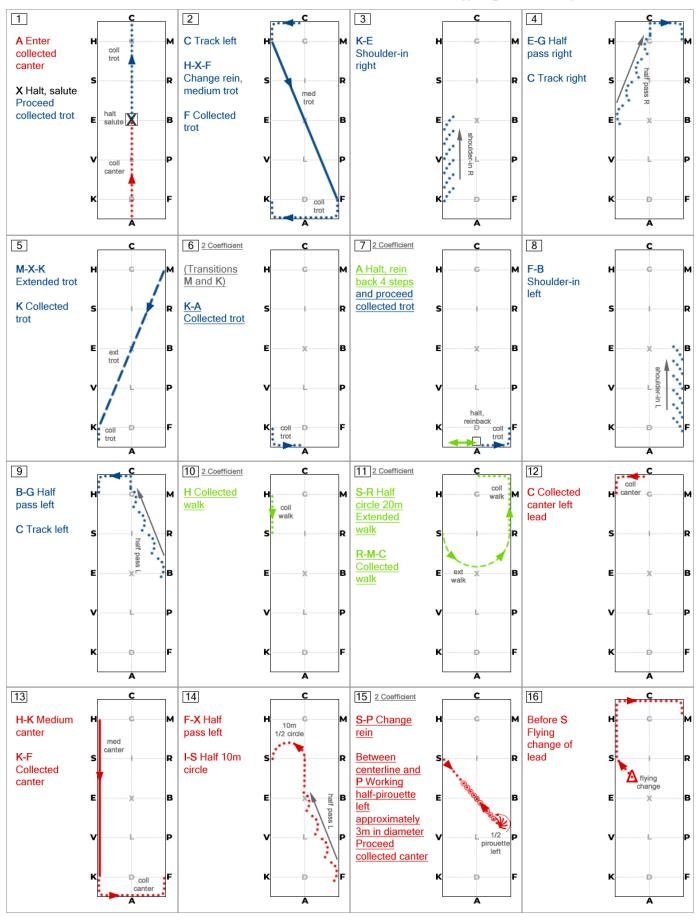
2023 USEF FOURTH LEVEL TEST 2 (page 1 of 2)



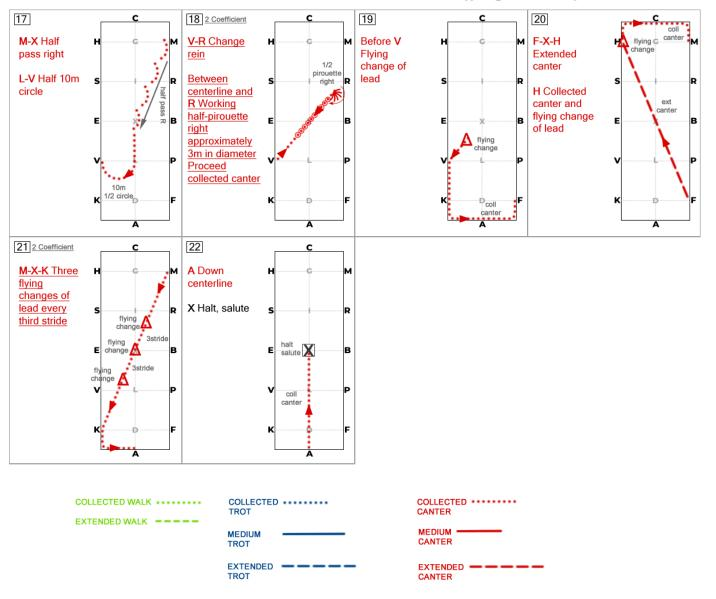
2023 USEF FOURTH LEVEL TEST 2 (page 2 of 2)



2023 USEF FOURTH LEVEL TEST 3 (page 1 of 2)



2023 USEF FOURTH LEVEL TEST 3 (page 2 of 2)



2023 USEF FOURTH LEVEL TEST 1 Call Sheet

		Test	Coefficient
1.	A	Enter collected canter	
	Χ	Halt, salute	
		Proceed collected trot	
2.	С	Track left	2
	H - X - F	Change rein, medium trot	
	Over X	6 – 7 steps collected trot	
	F	Collected trot	
3.	K – X	Half pass right	2
4.	X – H	Half pass left	2
5.	M –X –K	Change rein, extended trot	
	K	Collected trot	
6.		(Transitions M and K)	
	K - A - F	Collected trot	
7.	F – B	Shoulder-in left	
	В	Turn left	
8.	E	Turn right	
	E – H	Shoulder-in right	
9.	С	Collected walk	
	M	Turn right	
	Between G & H	Half pirouette right	
		Proceed collected walk	
10.	Between G & M	Half pirouette left	
		Proceed collected walk	
	Н	Turn left	
11.		(Collected walk) [CMG(H)G(M)GHS]	2
12.	S – P	Extended walk	2
	Р	Collected walk	
13.	F	Collected canter, right lead	
14.	Α	Down centerline	
	D – B	Half pass right	
15.	B - M	Counter canter	
	M	Flying change of lead	
16.	С	Circle left 20m, 5-6 strides of very collected canter between quarterlines	2
17.	H – K	Medium canter	
	K	Collected canter	
18.	Α	Down centerline	
	D – E	Half pass right	
19.	E – H	Counter canter	
	Н	Flying change of lead	
20.	M – F	Extended canter	
	F	Collected canter	
21.		(Transitions M and F)	
	F – A – K	Collected canter	
22.	K - X - M	Change rein, 3 single flying changes of lead, near first quarterline, near X, and	2
		near last quarterline	
23.	Н	Collected trot	
24.	E	Turn left	
	Χ	Turn left	
	G	Halt, salute	

READER PLEASE NOTE: Anything in parentheses should not be read.

2023 USEF FOURTH LEVEL TEST 2 Call Sheet

		Test	Coefficient
1.	A	Enter collected canter	
	X	Halt, salute	
	- •	Proceed collected trot	
2.	С	Track right	
	M – B	Shoulder-in right	
3.	B – K	Change rein, medium trot	
]	K	Collected trot	
4.	A	Down centerline	
"	D – E	Half pass left	
5.	E – G	Half pass right	
]	C	Track left	
6.	H – E	Shoulder-in left	
7.	E – F	Change rein, medium trot	
'.	F	Collected trot	
8.	A	Collected walk	
0.	K – R	Change rein, extended walk	
9.	R	Collected walk	
]	M	Turn left	
	Between G & H	Half pirouette left	
	Detcen G & H	Proceed collected walk	
10.	Between G & M	Half pirouette right	
10.	Section of a M	Proceed collected walk	
	Н	Turn right	
11.	• •	(Collected walk) [AK/RMG(H)G(M)GHC]	
12.	С	Collected canter right lead	
13.	M – F	Medium canter	
10.	F	Collected canter	
14.	A	Down centerline	
]	D – B	Half pass right	
15.	В	Flying change of lead	
16.	B – G	Half pass left	
	C	Track left	
17.	H – X – F	Change rein extended canter	
	F	Collected canter and flying change of lead	
18.	K – X	On diagonal develop very collected canter	
	Approaching X	Working pirouette right toward the letter F	
	Toward F	Proceed collected canter	
19.	K – X – M	Change rein, three flying changes of lead every fourth stride	
20.	H – X	On diagonal develop very collected canter	
-3.	Approaching X	Working pirouette left toward the letter M	
	Toward M	Proceed collected canter	
21.	Н	Collected trot	
22.	S – F	Change rein, extended trot	
	F	Collected trot	
23.	A	Down centerline	
	X	Halt, salute	
	^	Trait, salute	1

READER PLEASE NOTE: Anything in parentheses should not be read.

2023 USEF FOURTH LEVEL TEST 3 Call Sheet

		Test	Coefficient
1.	A	Enter collected canter	
	Χ	Halt, salute	
		Proceed collected trot	
2.	С	Track left	
	H - X - F	Change rein, medium trot	
	F	Collected trot	
3.	K – E	Shoulder-in right	
4.	E – G	Half pass right	
	С	Track right	
5.	M – X – K	Extended trot	
	K	Collected trot	
6.		(Transitions M and K)	2
	K – A	Collected trot	
7.	A	Halt, rein back 4 steps and proceed collected trot	2
8.	F – B	Shoulder-in left	
9.	B – G	Half pass left	
	С	Track left	
10.	Н	Collected walk	2
11.	S – R	Half circle 20m Extended walk	2
	R - M - C	Collected walk	
12.	С	Collected canter left lead	
13.	H – K	Medium canter	
	K – F	Collected canter	
14.	F – X	Half pass left	
	I – S	Half 10m circle	
15.	S – P	Change rein	2
	Btwn centerline and P	Working half-pirouette left approximately 3m in diameter	
		Proceed collected canter	
16.	Before S	Flying change of lead	
17.	M – X	Half pass right	
	L – V	Half 10m circle	
18.	V – R	Change rein	2
	Btwn centerline and R	Working half-pirouette right approximately 3m in diameter	
		Proceed collected canter	
19.	Before V	Flying change of lead	
20.	F – X – H	Extended canter	
	Н	Collected canter and flying change of lead	
21.	M - X - K	Three flying changes of lead every third stride	2
22.	Α	Down centerline	
	Χ	Halt, salute	

READER PLEASE NOTE: Anything in parentheses should not be read.